



- S-Beam Load Cell
- 50 to 100,000 N (10 to 20,000 lbf)
- Stainless Steel or Aluminum
- Cable Gland or Connector Output
- Built In Amplifier per Request

DESCRIPTION

The FN3030 measures tension and compression in standard ranges from 0-50 N to 0-100,000 N. The FN3030 is well suited for customization in industrial applications and protection levels can be upgraded for use in hostile environments. Additionally, for high-level output a model with integrated amplifier is available.

With many years of experience as a designer and manufacturer of sensors, Measurement Specialties often works with customers to design or customize sensors for specific uses and testing environments.

To meet your needs we also offer complete turnkey systems. The matched components (sensor, power, amplifier and digital display) are formatted, calibrated and ready for immediate use.

FEATURES

- Tension and Compression
- Optional Rod Ends
- Accuracy: 0.1% F.S.
- High Level Output Model with Integrated Amplifier
- Low Cost

APPLICATIONS

- Process Control Equipment
- Weighing Calibration Tool
- · Robotics and Effectors
- Laboratory and Research

STANDARD RANGES

F.S. Ranges in N	50	100	200	500	1k	2k	5k	10k	20k	50k	100k
F.S. Ranges in lbf	10	20	40	100	200	400	1k	2k	4k	10k	20k
Stiffness in N/m	8.1x10 ⁵	1.3x10 ⁶	2.2x10 ⁶	1.4x10 ⁷	2.1x10 ⁷	2.9x10 ⁷	7.8x10 ⁷	9.3x10 ⁷	1.3x10 ⁸	2.0x10 ⁸	3.0x10 ⁸
Stiffness in lbf/ft	5.5x10 ⁴	9.2x10 ⁴	1.5x10 ⁵	9.5x10 ⁵	1.4x10 ⁶	1.9x10 ⁶	5.3x10 ⁶	6.3x10 ⁶	8.9x10 ⁶	1.3x10 ⁷	2.0x10 ⁷
Material	Aluminum					Stainless steel					



PERFORMANCE SPECIFICATIONS

Ambient Temperature: 20±10 C (unless otherwise specified)

PARAMETERS						
Operating Temperature Range (OTR)	-20 to +80° C (-4 to 176° F)					
Compensated Temperature Range (CTR)	0 to +60° C (32 to 140° F)					
Zero Shift in CTR	<0.5% F.S./ 50° C (100° F)					
Sensitivity Shift in CTR	<1% of reading / 50° C (100° F)					
Range (F.S.)	50 N to 100 kN (10 lbf to 20 klbf)					
Over-Range						
Without Damage	1.5 x F.S.					
Without Destruction	3 x F.S.					
Accuracy						
Combined Non-Linearity & Hysteresis	±0.1% F.S					

Electrical Characteristics

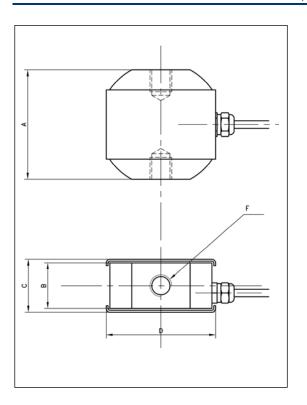
Model	FN3030	FN3030-A1	FN3030-A2		
Supply Outage	10Vdc	10-30Vdc	±15Vdc (±12 to ±18Vdc)		
F.S. Output	±2mV/V	±2V ±5% F.S	±5V ±5% F.S		
Zero Offset	<±5% F.S.	2.5V ±5% F.S.	0V ±5% F.S.		
Input Impedance/Consumption	350 to 700Ω	<50mA	<50mA		
Output Impedance	350 to 700Ω	<10Ω	<10Ω		
Insulation under 50Vdc	≥100MΩ	≥100MΩ	≥100MΩ		

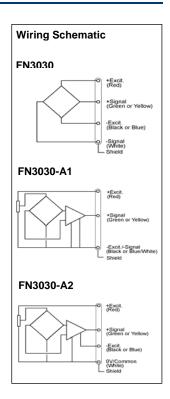
Notes

- 1. Electrical Termination: Cable gland termination; 2 m cable length standard
- 2. Material: Body in stainless steel or aluminum alloy depending on F.S., with stainless steel cover
- 3. Protection Index: IP50 (other levels available on request)



DIMENSIONS & WIRING SCHEMATIC (IN METRIC AND IMPERIAL)





Dimensions in mm [inch]

F.S. Ranges in N [lbf]	50 - 100 - 200 [10 - 20 - 40]		500 – 1k – 2k [100 - 200 - 400]		5k – 10k [1k – 2k]		20k [4k]		50k [10k]		100k [20k]	
Α	60	[2.36]	60	[2.36]	60	[2.36]	75	[2.95]	110	[4.33]	130	[5.12]
В	25	[0.98]	25	[0.98]	25	[0.98]	30	[1.18]	40	[1.57]	55	[2.17]
С	29	[1.14]	29	[1.14]	29	[1.14]	34	[1.34]	40	[1.57]	55	[1.77]
D	60	[2.36]	60	[2.36]	60	[2.36]	60	[2.36]	80	[3.15]	110	[4.33]
F (Thread)	M6 depth 6 M12 depth 12		M12 depth 12		M16 x 2 depth 16		M20 x 1.5 depth20		M32 x 2 depth 32			
Material	Aluminum				Stainless steel							



OPTIONS

A1: Unipolar Tension

A2: Bipolar Tension

ET1: CTR -20 to 100° C OTR = CTR **ET2**: CTR -40 to 120° C OTR = CTR

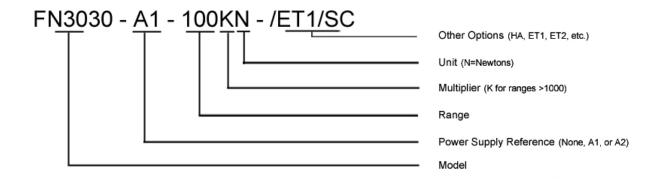
ET3: CTR -40 to 150° C OTR = CTR (Note: ET3 not available with A1 and A2 options)

HA: Accuracy (CNL&H) ≤ ±0.05% F.S. (for models ≤10kN; 2klbf)

SC: Connector output instead of standard cable gland

LC"x": Additional cable length to standard length (in m) (Note: "X" = Custom value)

ORDERING INFO



RECOMMENDED ACCESSORIES

ER: Rod Ends

NORTH AMERICA

Measurement Specialties Inc. 1000 Lucas Way Hampton, VA 23666 USA

Tel: 1-757-766-1500 Fax: 1-757-766-4297

Sales: pvg.cs.amer@meas-spec.com

EUROPE

Measurement Specialties (Europe), Ltd. 26 Rue des Dames 78340 Les Clayes-Sous-Bois, France Tel: +33 (0) 130 79 33 00

Tel: +33 (0) 130 79 33 00 Fax: +33 (0) 134 81 03 59

Sales: pfg.cs.emea@meas-spec.com

ASIA

北京赛斯维测控技术有限公司 北京市朝阳区望京西路48号 全隅国际C1002

金隅国际C1002 电话: +86 010 8477 5646

传真: +86 010 5894 9029 邮箱: <u>sales@sensorway.cn</u>

http://www.sensorway.cn

The information in this sheet has been carefully reviewed and is believed to be accurate; however, no responsibility is assumed for inaccuracies. Furthermore, this information does not convey to the purchaser of such devices any license under the patent rights to the manufacturer. Measurement Specialties, Inc. reserves the right to make changes without further notice to any product herein. Measurement Specialties, Inc. makes no warranty, representation or guarantee regarding the suitability of its product for any particular purpose, nor does Measurement Specialties, Inc. assume any liability arising out of the application or use of any product or circuit and specifically disclaims any and all liability, including without limitation consequential or incidental damages. Typical parameters can and do vary in different applications. All operating parameters must be validated for each customer application by customer's technical experts. Measurement Specialties, Inc. does not convey any license under its patent rights nor the rights of others.