





- Suitable for small bulk assembly
- Product free from Lead, Cr (6+), Cd and Hg. Compliant with RoHS
- Full interchangeability. Better than +/-3%RH and +/-0.25°C
- Humidity calibrated within +/- 3% RH @ 55% RH
- Temperature measurement through NTC direct output

DESCRIPTION

Based on the rugged MEAS-France humidity sensor, the HTG3500 Series are dedicated humidity and temperature plug and play transducers designed for OEM applications where reliable and accurate measurements are needed. Direct interface with a micro-controller is made possible with the modules humidity linear voltage and direct NTC outputs. The HTG3500 Series are designed for high volume and demanding applications where power consumption is critical.

FEATURES APPLICATIONS

- Demonstrated reliability and long term stability
- Reliability not affected by repeated condensation
- Automotive
- Home Appliance
- Printers

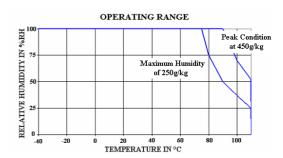
..

PERFORMANCE SPECS

MAXIMUM RATINGS

Ratings	Symbol	Value	Unit
Storage Temperature	T_{stg}	-40 to +125	°C
Supply Voltage (Peak)	V _{cc}	20	V_{dc}
Humidity Operating Range	RH	0 to 100	%RH
Temperature Operating Range	Ta	-40 to +110	°C
Maximum Output Current (Peak)	I _{peak}	3	mA
Maximum Power	Pd	10	mW

Peak conditions: less than 10% of the operating time.





ELECTRICAL CHARACTERISTICS

(@T=23°C, R_L >1M Ω unless otherwise noted)

Humidity Characteristics	Symbol	Min	Тур	Max	Unit
Humidity Measuring Range	RH	0		100	%RH
Relative Humidity Accuracy (10% to 95%RH)			±3	±5	%RH
Temperature coefficient (10°C to 50°C)	Tcc		-0.05	-0.1	%RH/°C
Recovery time after 150 hours of condensation	t		10		S
Humidity hysteresis			+/-1		%RH
Output impedance	Z			50	Ω
Sink current capability (R _{L_Min} = 8 kOhms) (1)	I			1	mA
Warm up time (90% of signal)	t _w		150		ms
Time Constant (at 63% of signal) 33%RH to 75%RH (2)	τ		5	10	S

⁽¹⁾ Conditions of sink current: Vout + 0.054V (3%RH) at Vout = 0.600 V (Vout min)

⁽²⁾ At 1m/s air flow

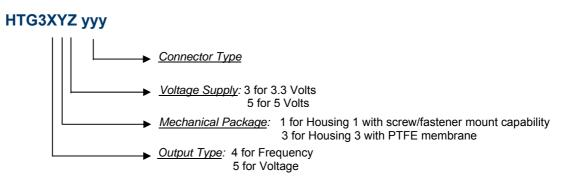
Temperature Characteristics*	Symbol	Min	Тур	Max	Unit
Nominal resistance @ 25°C	R	9.9	10	10.1	kΩ
Beta value : B25/50	В	3346	3380	3414	K
Temperature measuring range	Ta	-40		85	°C
Nominal Resistance Tolerance at 25°C	R _n		1		%
B value tolerance	В		1		%
Time Constant	Т		10		S

^{*} Except for low temperatures

POWER SUPPLY OPTION OF HTG3500 SERIES AT 3.3V_{DC} OR AT 5V_{DC}

At $3.3V_{DC}$ or at $5V_{DC}$ power supply, there is no measurable impact of type of powering on temperature and RH accuracy.

NOMENCLATURE





SPECIFIC ELECTRICAL AND METROLOGICAL CHARACTERISTICS

HTG35Y3

Characteristics	Symbol	Min	Тур	Max	Unit
Voltage Supply (1) (2)	V _{cc}	3	3.3	3.46	V_{dc}
Nominal Output @55%RH	V _{out}	1.462	1.515	1.568	V
Humidity Average Sensitivity	ΔmV/RH	-	+18	-	mV/%RH
Current consumption	I _{cc}	-	1.0	1.2	mA dc

⁽¹⁾ Module is ratiometric to voltage supply

HTG35Y5

Characteristics	Symbol	Min	Тур	Max	Unit
Voltage Supply (1) (2)	V _{cc}	4.75	5	5.25	V_{dc}
Nominal Output @55%RH	V_{out}	2.401	2.480	2.559	V
Humidity Average Sensitivity	ΔmV/RH	-	+26	-	mV/%RH
Current consumption	Icc	=	1.2	1.5	mA dc

⁽¹⁾ Module is ratiometric to voltage supply

TYPICAL PERFORMANCE CURVES

HUMIDITY SENSOR

Humidity Look-up Tables

In any power mode					
RH (%)	Vout (mV)	RH (%)	Vout (mV)		
10	1235	55	2480		
15	1390	60	2605		
20	1540	65	2730		
25	1685	70	2860		
30	1825	75	2990		
35	1960	80	3125		
40	2090	85	3260		
45	2220	90	3400		
50	2350	95	3530		

HTG35Y5 Modeled Voltage Output

Reference Output Values (Vcc = 5V)

POLYNOMIAL EQUATIONS

 $V_{out} = 8.43E^{-4} RH^3 - 0.1485 RH^2 + 34.16 RH + 909$ RH = -1.564E⁻⁹ $V_{out}^3 + 1.205E^{-5}V_{out}^2 + 8.22E^{-3}V_{out} - 15.6$ with V_{out} in mV and RH in %

LINEAR EQUATIONS

 V_{out} = 26.23 RH + 1032 RH = 0.03812 V_{out} - 39.36 with V_{out} in mV and RH in %

HTG35Y3 Modeled Voltage Output

Reference Output Values (Vcc = 3.3V)
In any power mode

RH (%)	Vout (mV)	RH (%)	Vout (mV)
10	690	55	1515
15	795	60	1595
20	895	65	1680
25	990	70	1765
30	1080	75	1850
35	1170	80	1940
40	1255	85	2030
45	1345	90	2120
50	1430	95	2205

POLYNOMIAL EQUATIONS

 $V_{out} = 5.57E^{-4}RH^3 - 9.81E^{-2}RH^2 + 22.55RH + 477.2$ RH = -5.38E⁻⁹ $V_{out}^3 + 2.55E^{-5}V_{out}^2 + 1.9E^{-2}V_{out} - 13.5$ with V_{out} in mV and RH in %

LINEAR EQUATIONS

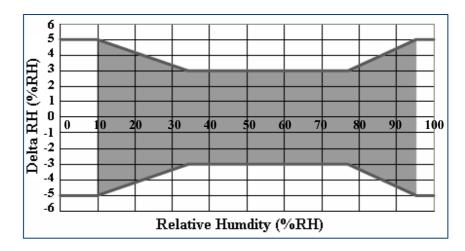
 $V_{out} = 17.52 \text{ RH} + 544.1$ $RH = 0.057 V_{out} - 31.0$ with V_{out} in mV and RH in %

⁽²⁾ Maximum power supply ramp up time to VCC should be less than 20ms

⁽²⁾ Maximum power supply ramp up time to VCC should be less than 20ms



Humidity error budget conditions at 23°C



HTG3500 series modules are specified for maximum accuracy measurements within 10 to 95 %RH.

Excursion out of this range (< 10% or > 95% RH, including condensation) does not affect the reliability of HTG3500 series characteristics.

TEMPERATURE SENSOR

Typical temperature output

Depending on the needed temperature measurement range and associated accuracy, we suggest two methods to access to the NTC resistance values.

$$R_T = R_N \times e^{\beta \left(\frac{1}{T} - \frac{1}{T_N}\right)}$$

 R_T NTC resistance in Ω at temperature T in K NTC resistance in Ω at rated temperature T in K

 T, T_N Temperature in K

β Beta value, material specific constant of NTC

e Base of natural logarithm (e=2.71828)

 \odot The exponential relation only roughly describes the actual characteristic of an NTC thermistor can, however, as the material parameter β in reality also depend on temperature. So this approach is suitable for describing a restricted range around the rated temperature or resistance with sufficient accuracy.

② For practical applications, a more precise description of the real R/T curve may be required. Either more complicated approaches (e.g. the Steinhart-Hart equation) are used or the resistance/temperature relation as given in tabulation form. The below table has been experimentally determined with utmost accuracy for temperature increments of 1 degree.

Actual values may also be influenced by inherent self-heating properties of NTCs. Please refer to MEAS-France Application Note HPC106 "Low power NTC measurement".



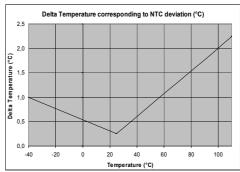
• Temperature Look-up Table

Temp	R
(°C)	(Ω)
-40	195652
-39	184917
-38	174845
-37	165391
-36	156513
-35	148171
-34	140330
-33	132958
-32	126022
-31	119494
-30	113347
-29	107565
-28	102116
-27	96978
-26	92132
-25	87559
-24	83242
-23	79166
-22	75316
-21	71677
-20	68237
-19	64991
-18	61919
-17	59011
-16	56258
-15	53650
-14	51178
-13	48835
-12	46613
-11	44506
-10	42506
-9	40600
-8	38791
-7	37073
-6	35442
-5	33892
-4	32420
-3	31020
-2	29689
-1	28423

Temp	R _
(°C)	(Ω)
1	27219
1	26076
2	24988
3	23951 22963
4	
5	22021
6 7	21123
	20267
8	19450
9	18670
10	17926
11	17214
12	16534
13	15886
14	15266
15	14674
16	14108
17	13566
18	13049
19	12554
20	12081
21	11628
22	11195
23	10780
24	10382
25	10000
26	9634
27	9284
28	8947
29	8624
30	8315
31	8018
32	7734
33	7461
34	7199
35	6948
36	6707
37	6475
38	6253
39	6039

Temp	R
(°C)	(Ω)
40	5834
41	5636
	5445
42 43	5262
	5086
44 45	4917
46	4917
47	4597
	4446
48	
49	4301
50	4161
51	4026
52	3896
53	3771
54	3651
55	3535
56	3423
57	3315
58	3211
59	3111
60	3014
61	2922
62	2834
63	2748
64	2666
65	2586
66	2509
67	2435
68	2364
69	2294
70	2228
71	2163
72	2100
73	2040
74	1981
75	1925
76	1870
77	1817
78	1766
79	1716
. 0	17.10

Temp	R
(°C)	(Ω)
80	1669
81	1622
82	1578
83	1535
84	1493
85	1452
86	1413
87	1375
88	1338
89	1303
90	1268
91	1234
92	1202
93	1170 1139
94	1139
95	1110
96	1081
97	1053
98	1026
99	999
100	974
101	949
102	925
103	902
104	880
105	858
106	837
107	816
108	796
109	777
110	758



0.1°C tolerance on Resistance Measurement



• Steinhart-Hart coefficients

According to the equation below, the Steinhart-Hart coefficients for the operating temperature range for HTG3500 products thermistor are:

$$\frac{1}{T} = a + b * \ln(R) + C * \ln(R) * \ln(R) * \ln(R)$$

R NTC resistance in Ω at temperature T in K

T Temperature in K

a Constant value (a= 8.61393E-04)

b Constant value (b= 2.56377E-04)

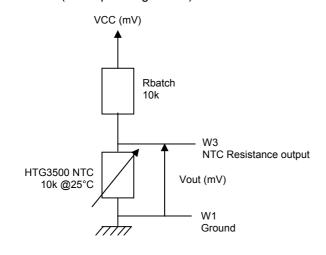
c Constant value (c= 1.68055E-07)

• Temperature Interface circuit

Concerning the temperature sensor of the HTG3500 Series products, the following measuring method described below is based on a voltage bridge divider circuit. It uses only one resistor component (Rbatch) at 1% to design HTM2500 temperature sensor interfacing circuit.

Rbatch is chosen to be equal to NTC @25°C to get: Vout = Vcc/2 @25°C.

The proposal method connects Rbatch to Vcc (5Vdc) and NTC to Ground. It leads to a negative slope characteristic (Pull-Up Configuration).



$$V_{OUT}(mV) = \frac{Vcc(mV) * NTC_{HTG3500}(\Omega)}{R_{batch}(\Omega) + NTC_{HTG3500}(\Omega)}$$

Temperature	Resistance	Pull-Up Configuration
(°C)	(Ω)	Vout (mV)
-40	195652	4757
-30	113347	4595
-20	68237	4361
-10	42506	4048
0	27219	3657
10	17926	3210
20	12081	2736
25	10000	2500
30	8315	2270
40	5834	1842
50	4161	1469
60	3014	1158
70	2228	911
80	1669	665
90	1268	563
100	974	444
110	758	352



CONNECTING AND MECHANICAL CHARACTERISTICS

CONNECTING CHARACTERISTICS

Connector Type	Symbol	Overview	Housing	Connector Pitch	Connector Footprint	Mating Connector*
Side Connector	СН	1234 1234	1 & 3	-	1.5 mm	JST ZHR-4
Short Male Connector (1) (3) (1.65 mm – 0.065 in long)	PVBS	1 2 8 7 6 5	3	000,50 000,50	4 mm	Samtec CLT 104 Series
Long Male Connector ^{(2) (3)} (4.27 mm – 0.198 in long)	PVBL	1 2 8 7 4 6 5	3	0,000 x 0,000 0,000	2 4 4 4 4 4 4 4 4 4 4 4 4 4 4 4 4 4 4 4	Direct Soldering (through hole)
Female Connector ^{(1) (3)}	CFB	4 3 5 6 7 8	3	(2,00) (2,00) (2,00) (2,00) (2,00) (2,00) (2,00) (2,00) (2,00) (2,00) - (2,00) (2,00) (2,00) (2,00) (2,00) (2,00) - (2,00) (2,00) (2,00) (2,00) (2,00) (2,00) - (2,00) (2,00) -	-	Samtec TMM 104- 05-D

^{*} For alternate connector type, please contact factory.

Pin Out Assignment

N°	Function
1/8	Ground
2/7	Vcc – Voltage Supply
3/6	NTC – Temperature
4/5	Vout – Humidity

WIRING CHARACTERISTICS

	Overview	Housing	More information	
With wires		1	Wiring cable length*: TBD Wiring cable type*: AWG 24 to 30	
		3	Wiring cable length*: TBD Wiring cable type*: AWG 24 to 30	

^{*} On request, please contact factory.

Pin Out Assignment (with wires)

Colour	Function
Black	Ground
Red	Vcc – Voltage Supply
Green	NTC – Temperature
Yellow	Vout – Humidity

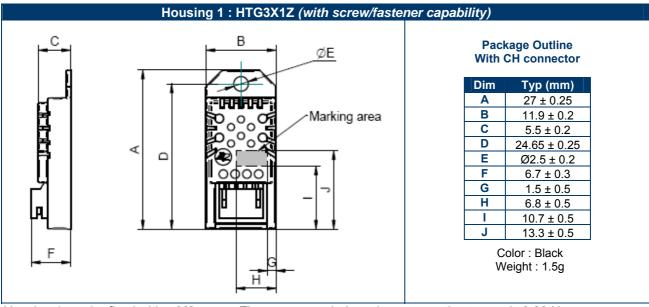
⁽¹⁾ Connector should undergo vibration test before validation. A second fixing point add double-sided adhesive tape (ref: 3M – 5925F).

⁽²⁾ For board-to-board mounting, we suggest wave soldering.

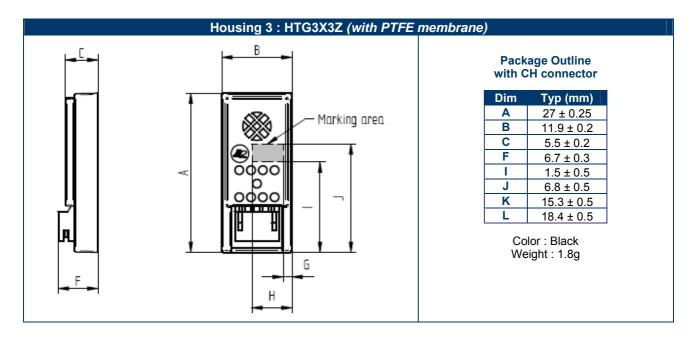
⁽³⁾ Pins are connected by twos.



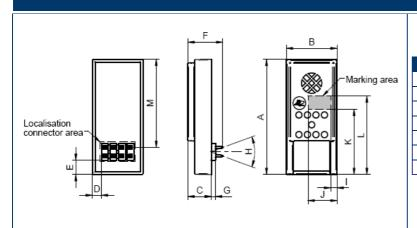
MECHANICAL CHARACTERISTICS: HTG3500 SERIES PACKAGE OUTLINE



Housing 1 can be fixed with a M2 screw. The recommended maximum mounting torque is 0.22 Nm.



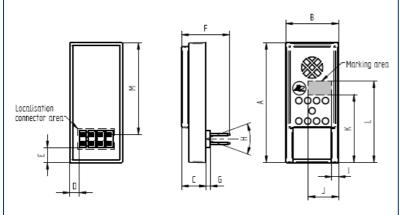




Package Outline with PVBS connector (1.65 mm – 0.065 in long)

Dim	Typ (mm)	Dim	Typ (mm)
Α	27 ± 0.25	Н	3° ± 1°
В	11.9 ± 0.2	I	1.5 ± 0.5
С	5.5 ± 0.2	J	6.8 ± 0.5
D	2.15 ± 0.3	K	15.3 ± 0.5
Е	3.35 ± 0.3	L	18.4 ± 0.5
F	8.2 ± 0.5	M	20.7 ± 0.3
G	1 ± 0.25		

Color : Black Weight : 1.8g

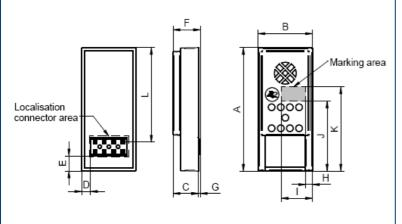


Package Outline with PVBL connector

(4.27 mm – 0.198 in long)

Dim	Typ (mm)	Dim	Typ (mm)
Α	27 ± 0.25	Н	3° ± 1°
В	11.9 ± 0.2	I	1.5 ± 0.5
С	5.5 ± 0.2	J	6.8 ± 0.5
D	2.15 ± 0.3	K	15.3 ± 0.5
Е	3.35 ± 0.3	L	18.4 ± 0.5
F	10.8 ± 0.5	M	20.7 ± 0.3
G	1 ± 0.25		

Color : Black Weight : 1.8g



Package Outline with CFB connector

Dim	n Typ (mm)		Typ (mm)		
Α	27 ± 0.25	G	0.5 ± 0.25		
В	11.9 ± 0.2	Н	1.5 ± 0.5		
С	5.5 ± 0.2		6.8 ± 0.5		
D	1.95 ± 0.3	J	15.3 ± 0.5		
Е	3.3 ± 0.3	K	18.4 ± 0.5		
F	6 ± 0.5	L	20.7 ± 0.3		

Color : Black Weight : 1.8g

Double coated adhesive tape could be used on potted area for housings 1 and 3 (ref: 3M – 5925F) to fix parts.

RESISTANCE TO PHYSICAL AND CHEMINAL STRESSES

HTG3500 Series have passed through qualification processes of MEAS-France including vibration, shock, storage, high temperature and humidity, ESD.

HTG3500 Series contain circuits to protect its inputs and outputs against Electrostatic discharges (ESD) up to $\pm 15 \text{kV}$, air discharge.



HTG3500 Series are protected against EMC interferences.

HTG3500 Series are protected against reverse polarity.

Additional tests under harsh chemical conditions demonstrate good operation in presence of salt atmosphere, SO₂ (0.5%), H₂S (0.5%), O₃, NO_x, NO, CO, CO₂, Softener, Soap, Toluene, acids (H₂SO₄, HNO₃, HCI), HMDS, Insecticide, Cigarette smoke, a non-exhaustive list.

HTG3500 Series are not light sensitive.

ORDERING INFORMATION

HTG3XYZ yyy

X		Υ		Z		ууу			
Output Voltage		Housing		Voltage Supply			Connector Type		
4	5	1	3	3	5	СН	PVBS	PVBL	CFB
Frequency	Voltage	with screw/fastener capability	with PTFE membrane	3.3V	5V	CII	FVBS	FVDL	CI-B

Customer Service contact details

北京赛斯维测控技术有限公司 北京市朝阳区望京西路48号

金隅国际C座1002

电话: +86 010 8477 5646 传真: +86 010 5894 9029 邮箱: <u>sales@sensorway.cn</u>

Revision	Comments	Who	Date
С	Information relative to the influence of power supply on modules outputs removed and Standardized datasheet format	D. LE GALL	April 08
D	RH Nominal output for HTG35Y3 updated	D. LE GALL	May 08
E	Nomenclature updated	D. LE GALL	September 08
F	RH LUT @3.3V updated, Steinhart-Hart equation and temperature interface circuit added, max torque for housing 1 added, marking location area and dimensions updated, resistance to physical and chemical stresses paragraph updated	D. LE GALL	June 09
G	Wiring characteristics updated and dimension C rectified	D. LE GALL	January 10

The information in this sheet has been carefully reviewed and is believed to be accurate; however, no responsibility is assumed for inaccuracies. Furthermore, this information does not convey to the purchaser of such devices any license under the patent rights to the manufacturer. Measurement Specialties, Inc. reserves the right to make changes without further notice to any product herein. Measurement Specialties, Inc. makes no warranty, representation or guarantee regarding the suitability of its product for any particular purpose, nor does Measurement Specialties, Inc. assume any liability arising out of the application or use of any product or circuit and specifically disclaims any and all liability, including without limitation consequential or incidental damages. Typical parameters can and do vary in different applications. All operating parameters must be validated for each customer application by customer's technical experts. Measurement Specialties, Inc. does not convey any license under its patent rights nor the rights of others.