



- Range from 0-5kN to 0-10kN [0-1klbf to 2klbf]
- Tension and/or Compression
- High Stiffness
- For Static and Dynamic Applications
- Threaded Male Mechanical Fitting
- High Level Output Model with Integrated Amplifier
- High Temperature Range: -55 to +175°C
 [-67 to +347°F]

DESCRIPTION

The XFTC302 series has been specifically developed to measure tension and/or compression in static and dynamic applications. Fitted with metallic strain gages in a Wheatstone bridge circuit, the XFTC302 has the capacity of measuring heavy loads of up to 10,000 N, 2000 lbf while providing excellent temperature stability. With two threaded M10 studs, the XFTC 302 is easily installed in industrial or OEM applications. A strain relief spring strengthens the cable output.

With many years of experience as a designer and manufacturer of sensors, Measurement Specialties, Inc. often works with customers to design or customize sensors for specific uses and testing environments.

To meet your needs we also offer complete turnkey systems. The matched components (sensor, power, amplifier and digital display) are formatted, calibrated and ready for immediate use.

FEATURES

- Wide range of temperature compensated
- Optional IP rating improvement
- Heavy duty
- High stiffness
- Easy to customized signal and design

APPLICATIONS

- Dynamic strain cylinder regulation
- Miniature press-fit device
- Fatigue test benches
- Robotics regulation
- Heat room environment

STANDARD RANGES

F.S. Ranges in N	5k	10k
F.S. Ranges in Lbf	1k	2k
Stiffness in N/m	2x10 ⁹	4x10 ⁹
Stiffness in Lbf/ft	1.4x10 ⁸	2.7x10 ⁸
Material	Stainless Steel	Stainless Steel



PERFORMANCE SPECIFICATIONS

Ambient Temperature: 20±10 C (unless otherwise specified)

PARAMETERS			
Operating Temperature Range (OTR)	Without electronic	-55 to 175°C [-67 to 347°F]	
	With A1 or A2 option	-55 to 125°C [-67 to 257°F]	
Compensated Temperature Range (CTR)	Without electronic	0 to 150°C [32 to 302°F]	
	With A1 or A2 option	0 to 100°C [32 to 212°F]	
Zero Shift in CTR	<1% F.S. / 50°C [100°F]		
Sensitivity Shift in CTR	<1% of reading / 50°C [100°F]		
Range (F.S.)	0-5kN to 0-10kN [0-1klbf to 0-2klbf]		
Over-Range			
Without Damage	1.5 x F.S.		
Without Destruction	3 x F.S.		
Accuracy			
Linearity	≤±0.5% F.S.		
Hysteresis	≤±0.5% F.S.		

Electrical Characteristics

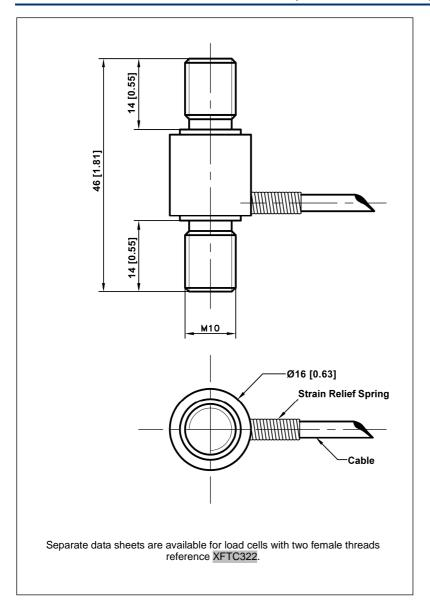
Model	XFTC302	XFTC302-A1	XFTC302-A2
Supply Outage	10Vdc	10 – 30Vdc	±15Vdc (±12 to ±18Vdc)
F.S. Output	±100mV	±2V ±5% F.S.	±5V ±5% F.S.
Zero Offset	<±10mV	2.5V ±5% F.S.	0V ±5% F.S.
Input Impedance/Consumption	1000 to 3000Ω	<30mA	30mA
Output Impedance	500 to 1000Ω	<10Ω	<10Ω
Insulation under 50Vdc	≥100MΩ	≥100MΩ	≥100MΩ

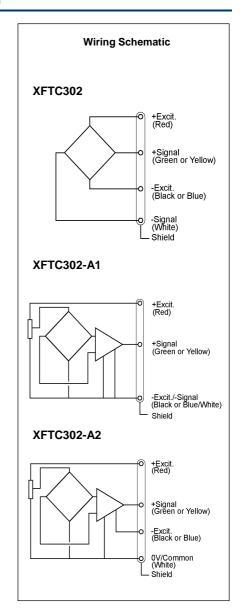
Notes

- 1. Shielded cable with 4 Teflon wires (AWG28), standard length 2 m [6.5 ft] with strain relief spring
- 2. Material: Body in stainless steel; Two male threaded studs M10 or [3/8-24 UNF] (metric thread is standard)
 3. Protection Index: IP50 (other levels available on request)



DIMENSIONS & WIRING SCHEMATIC (IN METRIC AND IMPERIAL)





Dimensions in mm [inch]

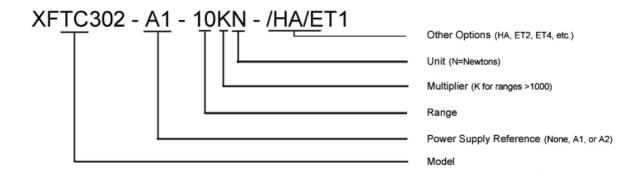
Full Scale Range in N [in lbf]	5000 [1000]	10000 [2000]
Material	Stainless Steel	Stainless Steel
Stiffness in N/m	2x10 ⁹	4x10 ⁹
Stiffness in lbf/ft	1.4x10 ⁸	2.7x10 ⁸



OPTIONS

A 1	: Mono tension
A2	: Bipolar Tension
ET2	: CTR -40 to 120° C [-40 to 248°F] (Only for A1 and A2 versions)
ET4	: CTR -40 to 175° C [-40 to 347°F] (Option not c ompatible with A1 and A2 versions)
HA	: Accuracy (CNL&H) ≤±0.5% F.S.
TS	: Tolerance on F.S. output ±2% F.S.
LC"x"	: Additional cable length to standard length (in m) (Note : "X" = Custom value)

ORDERING INFO



NORTH AMERICA EUROPE ASIA

Measurement Specialties, Inc. 1000 Lucas Way Hampton, VA 23666 USA

> Tel: 1-757-766-1500 Fax: 1-757-766-4297

Measurement Specialties (Europe), Ltd. 26 Rue des Dames 78340 Les Clayes-Sous-Bois, France

Tel: +33 (0) 130 79 33 00 Fax: +33 (0) 134 81 03 59

北京赛斯维测控技术有限公司 北京市朝阳区望京西路48号

金隅国际C座1002

电话: +86 010 8477 5646 传真: +86 010 5894 9029 邮箱: <u>sales@sensorway.cn</u> http://www.sensorway.cn

The information in this sheet has been carefully reviewed and is believed to be accurate; however, no responsibility is assumed for inaccuracies. Furthermore, this information does not convey to the purchaser of such devices any license under the patent rights to the manufacturer. Measurement Specialties, Inc. reserves the right to make changes without further notice to any product herein. Measurement Specialties, Inc. makes no warranty, representation or guarantee regarding the suitability of its product for any particular purpose, nor does Measurement Specialties, Inc. assume any liability arising out of the application or use of any product or circuit and specifically disclaims any and all liability, including without limitation consequential or incidental damages. Typical parameters can and do vary in different applications. All operating parameters must be validated for each customer application by customer's technical experts. Measurement Specialties, Inc. does not convey any license under its patent rights nor the rights of others.