



- Keyed Shaft couplings
- Range from ±0.05 to ±2 Nm (±0.04 to ±1.6 lbf.ft)
- Integrated Mechanical Stops
- Aluminum
- Cable Gland or Connector Output
- Built In Amplifier per Request

DESCRIPTION

The CD1110 series of dynamic torque sensors have extremely low operating ranges protected by mechanical stops permitting an overload of 10 times the F.S. measurement range. The rugged design provides accurate bidirectional torque measurements of rotating components up to 2000 rpm. Optionally the CD1110 can receive an on-board amplifier for high-level voltage output. Signal amplification is accomplished before transmission via the slip ring assembly, thus eliminating the noise generated by the contacts. It is also possible to eliminate the contact residual drag torque by placing the transducer sensing element directly in contact with the torque to be measured.

With many years of experience as a designer and manufacturer of sensors, Measurement Specialties often works with customers to design or customize sensors for specific uses and testing environments.

To meet your needs we also offer complete turnkey systems. The matched components (sensor, power, amplifier and digital display) are formatted, calibrated and ready for immediate use.

FEATURES

- Ranges from ±0.05 to ±2 Nm (±0.04 to ±1.6 lbf.ft)
- Integrated Mechanical Stops
- Keyed shaft mechanical connection
- High Level Output Model with Integrated Amplifier

APPLICATIONS

- Low range dynamic applications
- Process control equipment
- Test and Measurement
- Robotics and effectors
- Laboratory and Research

STANDARD RANGES

F.S range in Nm	0.05	0.3	0.5	1	2
F.S range in lbf.ft	0.04	0.22	0.4	0.8	1.6
Rotation in rpm	2000	2000	2000	2000	2000



PERFORMANCE SPECIFICATIONS

Ambient Temperature: 20±10 C (unless otherwise specified)

Parameters	
Operating Temperature Range (OTR)	-20 to 80° C (-4 to 176° F)
Compensated Temperature Range (CTR)	0 to 60° C (32 to 140° F)
Zero Shift in CTR	<0.5% F.S./ 50 ° C [100° F]
Sensitivity Shift in CTR	<1% of reading / 50° C [100° F]
Range (F.S.)	±0.05 to ±2Nm [4 to 1.6 lbf.ft]
Velocity of Rotation	≤2000 rpm ; Bidirectional operation
Over-Range	
Without Damage	10 x F.S. or 10Nm [max. 8lb-ft]
Accuracy	
Combined Non-Linearity & Hysteresis	±0.25%F.S.

Electrical Characteristics

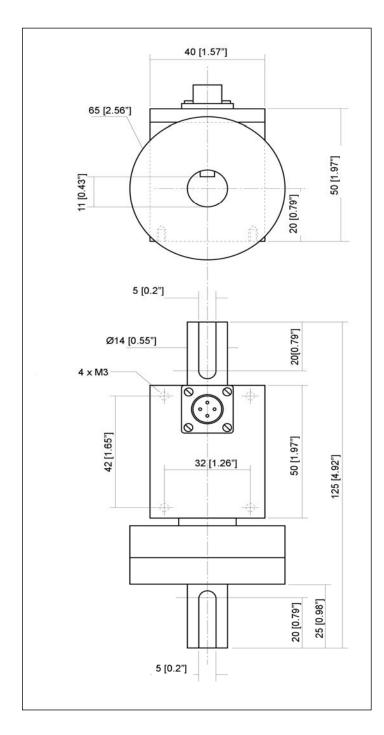
Model	CD1110	CD1110-A1	CD1110-A2
Supply Outage	10Vdc	10 – 30Vdc	±15Vdc (±12 to ±18Vdc)
F.S. Output	±2mV/V	±2V ±5% F.S	±5V ±5% F.S
Zero Offset	<±5% F.S.	2.5V ±5% F.S.	0V ±5% F.S.
Input Impedance/Consumption	700Ω	<30mA	<30mA
Output Impedance	700Ω	<10Ω	<10Ω
Insulation under 50Vdc	≥100MΩ	≥100MΩ	≥100MΩ

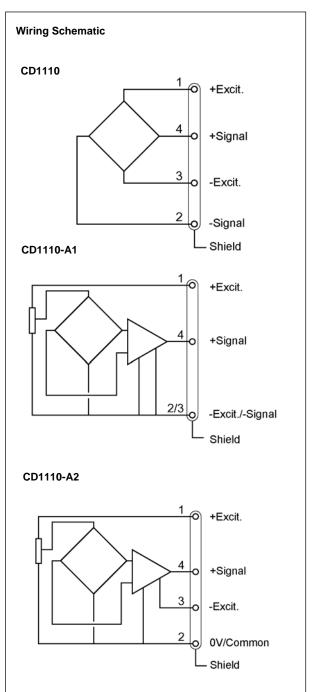
Notes

- 1. Electrical Termination: Connector output including mate
- 2. Material: Body and housing in aluminum alloy
- 3. Connection: Keyed shaft standard, other connection types on request (smooth shaft, cotter pin, etc)



DIMENSIONS & WIRING SCHEMATIC (IN METRIC AND IMPERIAL)





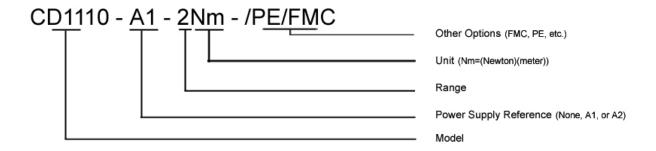


OPTIONS

A1 : Unipolar Tension
A2 : Bipolar Tension

FMC: Mating connector fitting with 2 m [6.6 ft] cable **PE**: Cable Gland Termination with 2 m [6.6 ft] cable

ORDERING INFO



NORTH AMERICA EUROPE ASIA

Measurement Specialties Inc. 1000 Lucas Way Hampton, VA 23666 USA Tel: 1-757-766-1500

Fax: 1-757-766-4297

Sales: pvg.cs.amer@meas-spec.com

Measurement Specialties (Europe), Ltd. 26 Rue des Dames 78340 Les Clayes-Sous-Bois, France Tel: +33 (0) 130 79 33 00

Fax: +33 (0) 134 81 03 59 Sales: pfg.cs.emea@meas-spec.com 北京赛斯维测控技术有限公司 北京市朝阳区望京西路48号

金隅国际C1002

电话: +86 010 8477 5646 传真: +86 010 5894 9029 邮箱: <u>sales@sensorway.cn</u>

http://www.sensorway.cn

The information in this sheet has been carefully reviewed and is believed to be accurate; however, no responsibility is assumed for inaccuracies. Furthermore, this information does not convey to the purchaser of such devices any license under the patent rights to the manufacturer. Measurement Specialties, Inc. reserves the right to make changes without further notice to any product herein. Measurement Specialties, Inc. makes no warranty, representation or guarantee regarding the suitability of its product for any particular purpose, nor does Measurement Specialties, Inc. assume any liability arising out of the application or use of any product or circuit and specifically disclaims any and all liability, including without limitation consequential or incidental damages. Typical parameters can and do vary in different applications. All operating parameters must be validated for each customer application by customer's technical experts. Measurement Specialties, Inc. does not convey any license under its patent rights nor the rights of others.